

Author: Aaron E-mail: aaron@acrel.cn Web: www.acrel-electric.ke

1. Scenario Preset

- (1) There are 10 Area with 1-phase Power System needed to be monitored.
- (2) Each area has 20 monitoring circuits 1-phase needed to be monitored online.
- (2) Rated voltage of monitoring circuit is 230Vac L-N, rated current of monitoring circuit is 80A AC.
- (3) All 1-phase energy meter will be of partial centralized installation in each area, which make it possible for 1 AWT100-WiFiHW WiFi IoT gateway to support 20 ADL200/C 1-phase Energy Meters using RS485 wired communication in a close range. (1 AWT100-WiFiHW can support max 25 ADL200/C energy meters if distance allowed (within 400m) and all 25 Energy Meters were of centralized installation along with this 1 AWT100-WiFiHW)

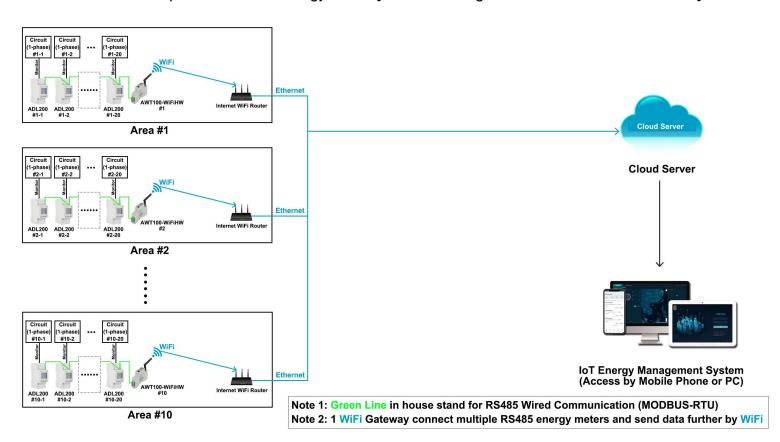
2. Devices Deployment Plan

Area #1 - Power Circuit [1-phase] #1-1 ~ #1-20:

- 1* AWT100-WiFiHW WiFi Gateway [Support 20* Energy Meters in Area #1 for WiFi Data Upstream]
- 1* AWT100-POW Power Supply Module [For 85~265Vac/Vdc power supply of AWT100-WiFiHW]- 20* ADL200/C 1-phase DIN-rail Energy Meter [For monitoring Power Circuit #1-1 ~ #1-20]

Area #10 - Power Circuit [1-phase] #10-1 ~ #10-20:

- 1* AWT100-WiFiHW WiFi Gateway [Support 20* Energy Meters in Area #10 for WiFi Data Upstream]
- 1* AWT100-POW Power Supply Module [For 85~265Vac/Vdc power supply of AWT100-WiFiHW]
- 20* ADL200/C 1-phase DIN-rail Energy Meter [For monitoring Power Circuit #10-1 ~ #10-20]

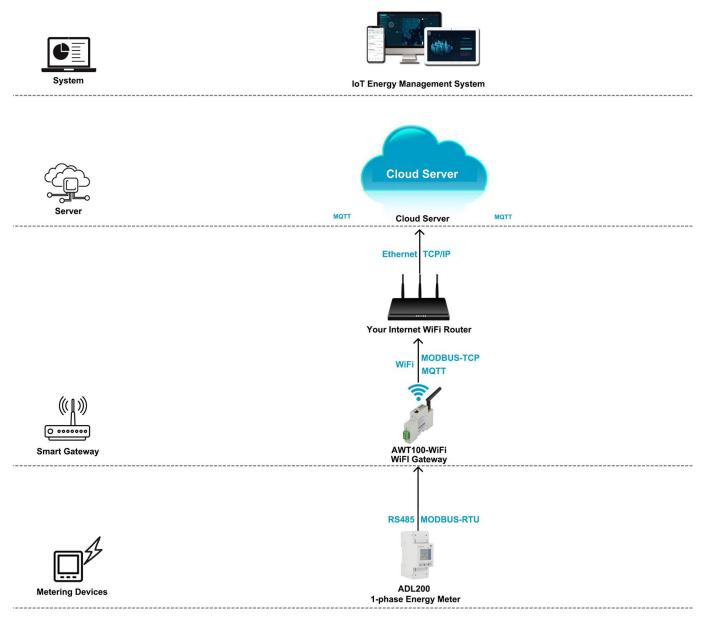




Author: Aaron E-mail: aaron@acrel.cn Web: www.acrel-electric.ke

3. Communication Structure&Logic

- (1) WiFi Communication could be served as one of the final data upstream methods by sending the data to cloud server deployed in Internet so that Acrel IoT System could be interact with these data collected by bottom metering devices like Energy Meter
- (2) AWT100-WiFiHW gateway support upstream of WiFi communication with MQTT and MODBUS-protocol and downstream of RS485 communication based on MODBUS-RTU protocol. ADL200/C support upstream communication of RS485 communication based on MODBUS-RTU protocol.
- (3) Based on the communication described in item (2), Acrel AWT100-WiFiHW gateway could receive the data from ADL200/C energy meter using RS485 communication while sending the data further to cloud server using WiFi upstream communication. Thus accomplish a complete communication from bottom metering devices to top system software.





Author: Aaron E-mail: aaron@acrel.cn Web: www.acrel-electric.ke

4. Hardware Devices Overview [Energy Meter & Paired IoT Gateway]

Model 1: AWT1000-WiFiHW IoT WiFi Smart Gateway

- Upstream Comms.: WiFi [MQTT, MODBUS Protocol]
- Downstream Comms.: RS485 [MODBUS-RTU Protocol]
- Support: Up to 25 Downstream Devices via RS485.
- Auxiliary Power Supply: 85~265Vac [via AWT100-POW]
- Certificate&Standard: CE; CE-RED; IEC



Model 2: AWT100-POW Power Supply Module

- Input: 85~265Vac

- Output: 12Vdc

- Application: Paired with AWT100-4GHW for 85~265Vac

Power Supply Input [via PIN L & PIN N]

- Certificate&Standard: CE

Rated Input 85~265Vac

Rated Output

12Vdc



Model 2: ADL200 1-phase AC DIN-rail Energy Meter

- Monitoring: Up 1 circuits 1-phase [AC Metering]

- Rated Voltage: 220~264Vac L-N

- Rated Current: 10(80)A AC (via direct connect)

- Wired Comms: RS485 Interface, MODBUS-RTU Protocol

- Certificate&Standard: CE; CE-MID; EAC

1-phase 2-wire

Direct Connect

RS485 MODBUS-RTU





Author: Aaron E-mail: aaron@acrel.cn Web: www.acrel-electric.ke

5. Overall Model Selection&Quoation

(1) This Quotation doesn't include freight charge. To gain a complete quotation, please refer the actual quantity that you want to request for the actual order, once we receiving it. We will issue a Official Proforma Invoice with Acrel Stamps on it for later procedure.

			System Software				
Name			Description	System Price		Remark (Choose Host Service or Buy-out Service after 3 month Free Trial of Cloud IoT System)	
Acrel Cloud IoT Energy Management System		System support all the meters across the country whose data has been sent to cloud server through 4G,WiFi or Ethernet. Remote meter reading and data collection.		\$0 (recommended in pilot projtect)		3-month Free Trail (Users don't need to rent a cloud server))	
		3.Provide IoT APP 4.Generate energy	for mobile phone side and IoT WEB for PC side. data report of daily, monthly and annually	\$xxxx/Year (For 200 Points) (Price for Host Service Only,		\$xx to buy Hosting Service for 1 monitoring poin connected to the system 1 year	
		period with year-on-yeay and period-on-period energy analysis. 5. Provide various alarm function to ensure a stable operation of the system and protect your property. 6. Office 2 month free trial of system with full technical sympat.		recommended in pilot projtect) \$xxxxPermanent (Limitless Points) (Price for Buy-out Service		(Users don't need to rent a cloud server) 1-time charging of \$xxxx for Buy-out Service of permanent use (Limitless monitoring points and	
		Offer 3-month free trial of system with full technical support as for a test phase or pilot project.		Only,recommended in late projtect)		cloud server need to be rent by users)	
			Cloud Server				
Name		Description		Server Renting Price (For Reference Only)		Remark	
Cloud Server		Cloud Server could be rent on the cloud server provider like Amazon Cloud. Users of Cloud IoT Energy Management System only need to rent cloud server when they choose buy-out service of our Cloud IoT System. And if they are using hosting service or 3-month free trial of our Cloud IoT System, we will use our own cloud server which has been rent on Amazon so that users don't need to rent a cloud server. The quotation of Cloud Server is only a reference price that we have rent on Amazon Cloud.		According to Specs of Rented Cloud Server		Below cloud server specs could support 1000~2000 monitoings points connected to the system (Server: 8 core 16G Operation System: windows server 2016)	
			WiFi Smart Gateway				
Overview Picture	USAGE&MODULE NAME		DESCRIPTION & SPECIFICATION	QUANTITY	FOB UNIT PRICE (USD)		AMOUNT (USD)
	WiFi Smart Gateway AWT100-WiFiHW		Upstream: WiFi (2.4GHz, support MQTT&MODBUS-TCP Protocol) Downstream: RS485 (MODBUS-RTU) Support: up to 20-25 Energy Meters within 400m using RS485 Wired Communication Power Supply: 85~265Vac/Vdc	10 pcs	1		I
Market Ma	Power Supply Module AWT100-POW		Input: 85~265Vac/Vdc Output: 24Vdc Application: paired with AWT100 Series gateway for 85~265Vac/Vdc power supply input	10 pcs	/		1
			1-phase Energy Meter				
Overview Picture	USAGE&MODULE NAME		DESCRIPTION & SPECIFICATION	QUANTITY	FOB UNIT PRICE (USD)		AMOUNT (USD)
3400 B000 B000 B000 B000 B000 B000 B000	1-phase RS485 Energy Meter ADL200/C		Communication: RS485 (MODBUS-RTU) Multi-rates: 4 Tariff Rates and etc. Rated Voltage: 220~264Vac L-N (45~65Hz) Rated Current: 10(80)A AC (via direct connect)	200 pcs			



Author: Aaron E-mail: aaron@acrel.cn Web: www.acrel-electric.ke

6. Acrel IoT Energy Monitoring System (Partail Introduction)

Acrel IoT Energy Monitoring System could be access in 2 different ways:

(1) Access through WEB on your computer.

Access port: https://iot.acrel-eem.com/

(2) Access through APP on your mobile phone

Download Link: https://play.google.com/store/apps/details?id=com.acrel.iotems

(1) WEB Accesss (Computer):

Access Port: https://iot.acrel-eem.com/

Test Account Name: acrel

Test Account Password: 123456



(2) APP Accesss (Mobile):

Download Link: https://play.google.

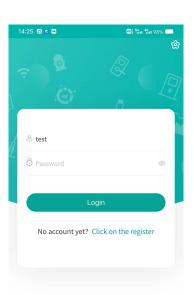
com/store/apps/details?id=com.acrel.

iotems

Test Account Name: acrel

Test Account Password: 123456





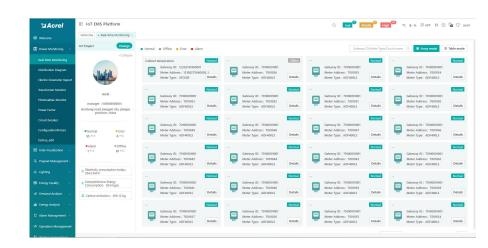
Author: Aaron E-mail: aaron@acrel.cn Web: www.acrel-electric.ke

6. Acrel IoT Energy Monitoring System (Partail Introduction)

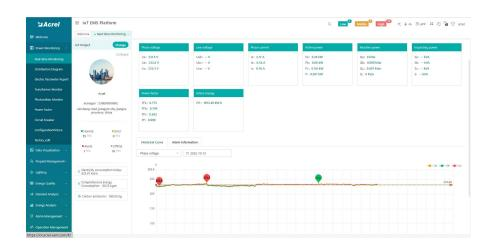
Main Function of WEB side System:

(1) Devices List (2) History Curve (3) Electricity Parameters Report (4) Energy Consumption Report (Daily, Monthly, Yearly) (5) User Report

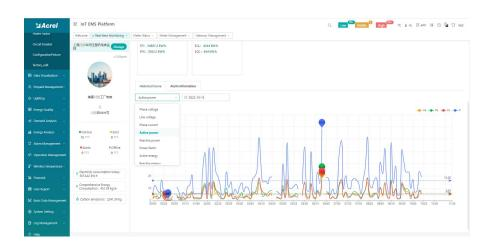
(1) Devices List: Showing the overall devices connected to Acrel System and were bond to certain project. SN code, Online-Offline status, devices model and other necessary information will be shown here.



(2) History Curve: Showing the daily history data curve of all the data that could be collected and upload by energy meter or other basic metering devices.



(2) History Curve: By selecting the items of "data" and "electricity parameter", platform can show the history curve of different data and date.



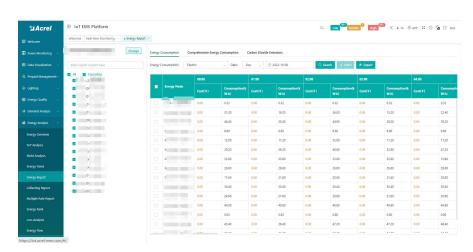
Author: Aaron E-mail: aaron@acrel.cn Web: www.acrel-electric.ke

6. Acrel IoT Energy Monitoring System (Partail Introduction)

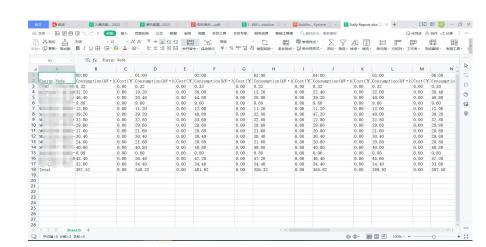
Main Function of WEB side System:

(1) Devices List (2) History Curve (3) Electricity Parameters Report (4) Energy Consumption Report (Daily, Monthly, Yearly) (5) User Report

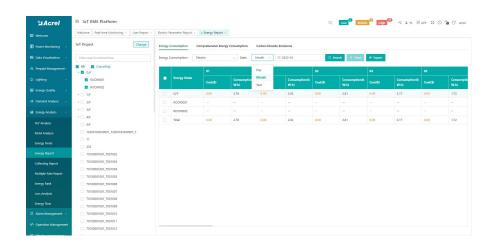
(4) Energy Report (Daily): This Interface show the daily energy consumtion report (calculated by forward active energy)



(4) Energy Report (Daily): This daily energy report could be also export to computer in "Excel" format



(4) Energy Report (Monthly& Yearly): Same as daily energy report, monthly and yearly energy report could be also checked on platform and exported in "Excel" format.



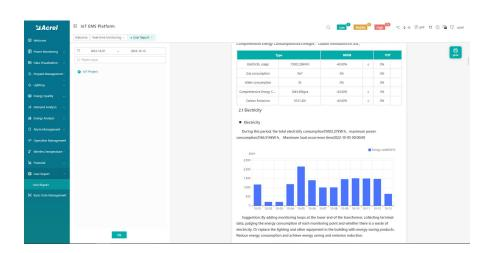
Author: Aaron E-mail: aaron@acrel.cn Web: www.acrel-electric.ke

6. Acrel IoT Energy Monitoring System (Partail Introduction)

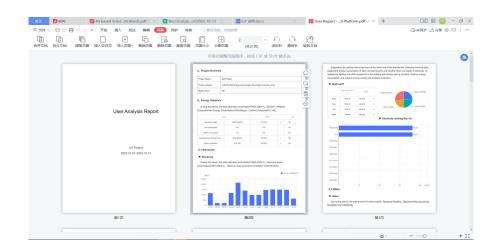
Main Function of WEB side System:

(1) Devices List (2) History Curve (3) Electricity Parameters Report (4) Energy Consumption Report (Daily, Monthly, Yearly) (5) User Report

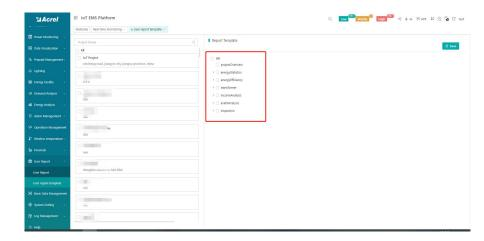
(5) User Report: A comprehensive user report including project overview, energy report, energy analysis and etc could be check on platform



(5) User Report: User report could be exported in "PDF" format into your PC for convenient check and storage.



(5) User Report: User report support template customization in buy-out service of Acrel IoT Energy Monitoirng System.





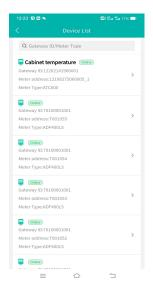
Author: Aaron E-mail: aaron@acrel.cn Web: www.acrel-electric.ke

6. Acrel IoT Energy Monitoring System (Partail Introduction)

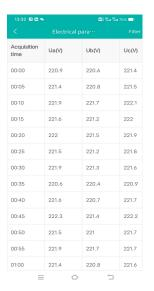
Main Function of APP side System:

(1) Devices List (2) History Curve (3) Electricity Parameters Report (4) Energy Trend (5) Energy Consumption Report (Daily, Monthly, Yearly)

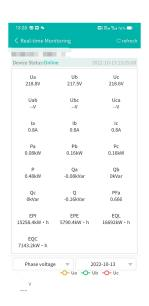
Noted: Since APP side and WEB side of Acrel IoT Energy Monitoring System share the same data, normally recommend our user to add the devices to their account using APP and check the data using WEB platform.




(1) Device List



(3) Parameter Report



(2) History Curve



(4) Energy Trend



(2) History Curve



(5) Energy Report